# **RF22R7351SR**

# SAMSUNG

# 22 cu. ft. Counter Depth, 4-Door French Door Food Showcase Refrigerator



## **Signature Features**

### Food Showcase Door

Provides quick access to everyday items while maintaining the temperature.

### AutoFill Water Pitcher

A built-in pitcher that refills with filtered water and the option to infuse with a flavor of your choice.

### **FlexZone**<sup>™</sup> Drawer

A flexible storage drawer with four different temperature settings and an adjustable Smart Divider to stay organized.

# **Available Colors**



Fingerprint Resistant Stainless Steel (shown)

Fingerprint Resistant Black Stainless Steel

Fingerprint Resistant Tuscan Stainless Steel



Food Showcase Door



FlexZone<sup>™</sup> Drawer

# Convenience

- Food Showcase Door
- FlexZone<sup>™</sup> Drawer with 4 Temperature Settings and Smart Divider
- Wi-Fi and Bixby Enabled
- Adjustable Shelves for Tall Oversized Items
- Auto Pull-Out Upper Freezer Drawer
- Door Alarm
- Water Filter Indicator

### Design

- AutoFill Water Pitcher
- Counter Depth
- Fingerprint Resistant Finish
- Modern External Filtered Water and Ice Dispenser
- High Efficiency LED Lighting
- Accessibility (ADA Compliant)
- EZ-Open Handle<sup>™</sup> on Freezer Door and FlexZone<sup>™</sup> Drawer
- Tempered Glass Spill-Proof Shelves
- Gallon Door Bins
- Dispenser Light

### Performance

- Twin Cooling Plus®
- Ice Max Stores up to 2.7 lbs of ice
- Metal Cooling
- Energy Star® Compliant
- Power Freeze and Power Cool Options
- Two Humidity-Controlled Crispers
- CoolTight Door
- Door Alarm

### Rating



ENERGY STAR<sup>®</sup> rated: 690 kWh/yr

# **RF22R7351SR**

# SAMSUNG

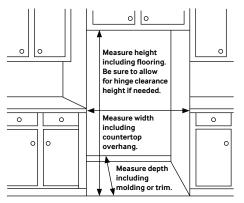
# 22 cu. ft. Counter Depth, 4-Door French Door Food Showcase Refrigerator

# **Installation Specifications**

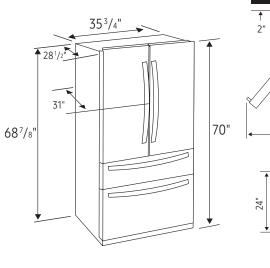
- 1. Measure the height, width and depth of the opening, making sure to include baseboards, molding tile, countertop overhang, etc. Check to be sure there is enough room to open the door (consider walls, islands or other obstacles when measuring).
- 2. Refer to illustration below to determine dimensions.
- 3. Allow 2.5" of clearance on hinge side of refrigerator when installing next to a wall where handle may make contact.
- Allow 1" minimum clearance at rear for proper air circulation and water/electrical connections. Allow a 3/8" minimum clearance at sides and top for ease of installation.
- 5. Ensure each door and entryway in the home is wide enough for the refrigerator to be moved through easily.

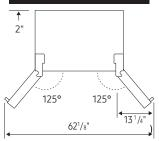
For optimal usage and to be able to open refrigerator doors completely, do not install next to a wall.

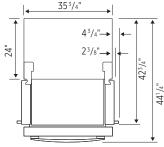
Please note: The following dimension and cutout information is for planning purposes only. For complete installation details, consult manual packed with product, or download manual online at samsung.com.



# Dimensions







### Total Capacity: 22.4 cu. ft.

### Refrigerator: 12.8 cu. ft.

- Food Showcase Door with Metal Cooling
- 2 Humidity-Controlled Crispers
- 6 Door Bins: 3 Gallon, 3 Regular
- 5 Tempered Glass Spill-Proof Shelves
   1 Slide-In, 1 Foldable Half, 3 Fixed
- High Efficiency LED Lighting

### FlexZone<sup>™</sup> Drawer: 3.1 cu. ft.

- EZ-Open Handle<sup>™</sup>
- 4 Temperature Zones with Smart Divider:
  - Meat/Fish (29°F)
    Cold Drinks (33°F)
  - Deli/Snacks (37°F)
  - Wine/Party Dishes (42°F)
- High Efficiency LED Lighting

### Freezer: 6.5 cu. ft.

- EZ-Open Handle™
- 1 Drawer Divider
- High Efficiency LED Lighting

### Warranty

One (1) Year Parts and Labor on Refrigerator Five (5) Years Parts and Labor on Sealed Refrigeration System Only\* Ten (10) Years Parts and Five (5) Years Labor on Digital Inverter Compressor \*Compressor, evaporator, condenser, drier and connecting tubing.

### **Product Dimensions & Weight**

Dimensions (WxHxD with hinges, handles and doors):  $35^{\,3}/_{\!\!\!4}"$  x 70" x 31"

Dimensions (WxHxD without hinges and door):  $35^{3}/_{4}$ " x  $68^{7}/_{8}$ " x 24"

Dimensions (WxHxD with hinge and door, no handle):  $35^{3}/_{4}$ " x 70" x  $28^{1}/_{2}$ "

Weight: 333 lbs.

### Shipping Dimensions & Weight (WxHxD)

Dimensions: 38<sup>1</sup>/<sub>4</sub>" x 75<sup>3</sup>/<sub>4</sub>" x 30<sup>5</sup>/<sub>8</sub>" Weight: 355 lbs.

Color	Model #	UPC Code
Fingerprint Resistant Stainless Steel	RF22R7351SR	887276304861
Fingerprint Resistant Black Stainless Steel	RF22R7351SG	887276304854
Fingerprint Resistant Tuscan Stainless Steel	RF22R7351DT	887276304847

Actual color may vary. Design, specifications, and color availability are subject to change without notice. Non-metric weights and measurements are approximate.

©2019 Samsung Electronics America, Inc., 85 Challenger Road, Ridgefield Park, NJ 07660. Tel: 800-SAMSUNG. samsung.com. Samsung is a registered trademark of Samsung Electronics Co., Ltd.