# **SAMSUNG**

# Samsung Top Load Electric Dryer with Steam Sanitize+

7.4 cu. ft. Capacity DOE



## **Signature Features**

#### Steam Sanitize+

• The Steam Sanitize+ cycle removes 99.9% of germs and bacteria, over 95% of pollen, and kills 100% of dust mites.¹ Multi-Steam Technology steams away wrinkles, odors, and static.

#### **Sensor Dry**

 Automatically optimizes the time and temperature of your drying cycle to protect your clothes from heat damage, while avoiding excessive energy use.

#### 12 Preset Drying Cycles

• More cycles to cover almost every drying need for your active family.

#### **Available Colors**



Fingerprint Resistant Black Stainless Steel (shown)



White



Steam Sanitize+



Sensor Dry

#### **Features**

- Steam Sanitize+
- Sensor Dry
- 12 Preset Drying Cycles
- Smart Care
- 9 Additional Drying Options
- Interior Drum Light
- 4-Way Venting
- Powder Coat Interior
- 5 Temperature Levels
- 7.4 cu. ft. Capacity
- Reversible Tinted Door
- LED Display: Ice Blue

#### Convenience

- Child Lock
- Lint Filter Indicator

#### Rating

644 kWh/yr

# **DVE50R5400V**

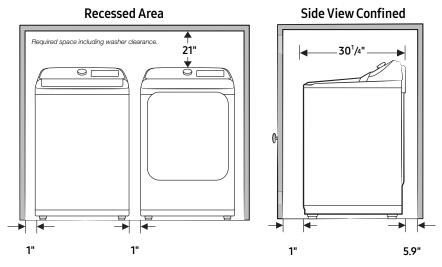
# **SAMSUNG**

# Samsung Top Load Electric Dryer with Steam Sanitize+

7.4 cu. ft. Capacity DOE

# **Installation Specifications**

#### Alcove or closet installation



# Area: 48 in.2 (o) Area: 24 in.<sup>2</sup>

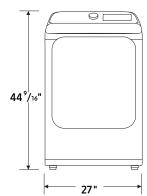
#### Minimum clearances for closets and alcoves:

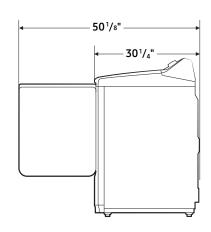
Sides - 1" Top - 21" Rear - 5.9" Closet Front - 1"

If both the washer and a dryer are installed in the same location, the front of the alcove or closet must have two unobstructed air openings for a combined minimum total area of 72-inch<sup>2</sup>. This clearance requirement is applicable for washers only.

Closet or Door

### **Dimensions**





#### 4-Way Venting

#### 12 Preset Drying Cycles:

Refresh, Steam Sanitize+, Wrinkle Away, Normal, Heavy Duty, Permanent Press, Bedding, Delicates, Activewear, Time Dry, Air Fluff, Quick Dry

#### 9 Additional Drying Options:

Damp Alert, Wrinkle Prevent, Adjust Time (Up), Adjust Time (Down), Child Lock, Alarm Off, Eco Dry, Smart Care, Drum Light

#### 5 Temperature Levels:

High, Medium High, Medium, Medium Low, Low

#### 5 Dry Levels:

More Dry, Normal-More Dry, Normal Dry, Normal-Less Dry, Less Dry

#### Warranty

One (1) Year Parts and Labor

#### Product Dimensions & Weight (WxHxD)

Dimensions: 27" x  $44^{9}/_{16}$ " x  $30^{1}/_{4}$ "

Weight: 119.0 lbs

#### Shipping Dimensions & Weight (WxHxD)

Dimensions:  $29^{9}/_{16}$ " x  $46^{15}/_{16}$ " x  $31^{3}/_{16}$ " Weight: 125.7 lbs

	=		
	Electric	Model#	UPC Code
	Fingerprint Resistant Black Stainless Steel White	DVE50R5400V	887276300740
		DVE50R5400W	887276300757
	<b>Gas</b> Fingerprint Resistant Black Stainless Steel White	DVG50R5400V DVG50R5400W	887276300771 887276300788
	Matching Washer Fingerprint Resistant Black Stainless Steel	WA50R5400AV	887276300535

#### White

Accessories Vent Kit DV-2A 887276146416

WA50R5400AW 887276300542