# Café<sup>™</sup> Professional Series 30" Built-In Convection French-Door Single Wall Oven

CTS90FP4NW2 / CTS90FP3ND1 / CTS90FP2NS1



ALSO AVAILABLE IN



CTS90FP3ND1 Matte Black with Brushed Stainless handles

CTS90FP2NS1 Stainless Steel with Brushed Stainless handles



#### FEATURES & BENEFITS

Professional design brought to life - Bring unparalleled sophistication to your kitchen with a French-door wall oven that exudes professional style and allows you to personalize the look with customizable handles and finishes

French door design for more approachable access - Bake with ease thanks to the purposeful French-door design, which allows you to open both doors using a single hand, and easily place food inside

Precision is the name of your cooking game - Confidently try new recipes and perfectly execute your favorites, using a smart system that automatically tracks progress, modifies temperatures and adjusts cook times

Brighten up life in the kitchen - Easily navigate wall oven settings using a stunning full color display that adds an unexpected touch of style to your kitchen

The perfect bake is now perfectly easy - Achieve unrivaled performance with the only system that delivers top-down true convection for consistent results on special occasion favorites like roasts, chicken, turkey and more

No preheat, no hassle - Save time with a variety of precision cooking modes that eliminate the need for preheating

Fried taste. Crisp texture. Less oil. - Make your favorite "fried" foods healthy, thanks to a mode that crisps without using oil for frying

Create a look that matches your personal style - Select any combination of premium finishes and hardware options to create a stunning look customized to any owner's taste

Enjoy convenient temperature control from anywhere - Preheat while running errands or change oven temperatures while doing yard work with the Cafe Appliances Kitchen app

The oven rack that handles it all - Easily remove heavy dishes with a roller rack that is specially designed to glide smoothly and stay in the oven during the self-clean cycle, so you never have to handle cumbersome racks again

The perfect fit you've always dreamed of - When you're updating your kitchen, attention to detail is a priority. That's why Café wall ovens are guaranteed for an exact fit or Café Appliances will pay up to \$300 toward modifications.

### FEATURES

| Configuration             | French Door   |
|---------------------------|---|
| Cooking System            | True European Convection with Direct Air  |
| Oven Cleaning Type        | Self-Clean with Steam Clean Option  |
| Cleaning Time             | Variable with Delay Clean Option  |
| Oven Cooking Modes        | Convection Bake; Convection Bake Multi-Rack;<br>Convection Broil Hi/Lo; Convection Roast;<br>Dehydrate; Hot-Air Frying; Precision Cooking<br>Modes; Proof; Thermal Bake; Thermal Broil Hi/Lo;<br>Warm Mode  |
| Self-Clean Oven Door Lock | Automatic   |
| Control Type              | 7" Full-Color Touch LCD Screen  |
| Oven Features             | 10-Pass Bake Element; 10-Pass Dual Broil Element;<br>Closed Door Broiling   |
| Oven Rack Features        | 2 Never-Scrub Roller Racks; 6 Embossed Rack<br>Positions  |
| Product Type              | Wall Oven Single  |
| Oven Control Features     | 12-Hour Shut-Off Capability; Audible Preheat Signal<br>Auto Recipe Conversion; Certified Sabbath Mode;<br>Control Lock Capability; Cook Time; C° or F°<br>Programmable; Delay Time; Electronic Clock<br>& Kitchen Timer; Mis-Wire Detection; Remote<br>Enabled; Scan-to-cook; Temperature Probe |
| WiFi Connect              | Built-In  |
| Connected Capabilities    | Amazon Alexa; Drop; IFTTT; Innit; Nest; The Google<br>Assistant   |
| Cooking Technology        | Convection  |
| Oven Interior             | 2 Halogen Interior Oven Lights; Black Gloss Finish;<br>Hidden Bake  |

CAF

DISTINCT BY DESIGN"

#### CAPACITY

| Total Capacity (cubic feet) | 5.0 |
|-----------------------------|-----|
|                             |     |

#### **POWER / RATINGS**

| Amp Rating at 208V | 20    |
|--------------------|-------|
| Amp Rating at 240V | 20    |
| Bake Wattage       | 2850W |
| Broiler Wattage    | 4300W |
| Convection Wattage | 2400W |
| KW Rating at 208V  | 3.2   |
| KW Rating at 240V  | 4.2   |
|                    |       |

#### WEIGHTS & DIMENSIONS

| Approximate Shipping Weight         | 208                       |
|-------------------------------------|---------------------------|
| Net Weight                          | 190                       |
| Overall Height                      | 28-5/8                    |
| Overall Width                       | 29-3/4                    |
| Overall Depth                       | 26-3/4                    |
| Cabinet Width                       | 30                        |
| Cutout Dimensions (w x h x d) (in.) | 28-5/8 x 27-5/16 x 23-1/2 |
| Oven Interior Dimensions            |                           |
| $(W \times H \times D)$ (in.)       | 25 x 17-3/8 x 20-1/4      |

#### **OPTIONAL ACCESSORIES**

| 30" Never-Scrub Roller Rack        | UXWORXR30  |
|------------------------------------|------------|
| Large Broiler Pan                  | WB48X10056 |
| 72" Replacement Electrical Conduit | WB18T10580 |

#### APPEARANCE

| Handle       | Café Pro Style; Customizable  |
|--------------|---|
| Installation | Above Warming Drawer; Side-by-Side; Under Built-In Advantium;<br>Under Built-In Microwave |

## Café<sup>™</sup> Professional Series 30" Built-In Convection French-Door Single Wall Oven

CTS90FP4NW2 / CTS90FP3ND1 / CTS90FP2NS1



#### WARRANTY

| Limited 1-year entire appliance       |
|---------------------------------------|
| Limited 1-year entire appliance       |
| See written warranty for full details |
|                                       |

#### **DIMENSIONS AND INSTALLATION (IN INCHES)**

#### Most 30" Wall Cabinets can be used with this unit.

**Note:** These ovens are not approved for stackable installations. Cabinets installed adjacent to wall ovens must have an adhesion spec of at least a 194°F temperature rating.

Door handle protrudes 2-1/2" from door face. Cabinets and drawers on adjacent 45° and 90° walls should be placed to avoid interference with the handle.

# Electric wall ovens are not approved for installation with a plug and receptacle. They must be hard wired in accordance with installation instructions.

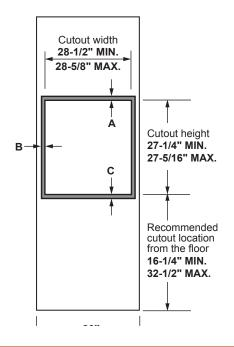
**Installation Information:** Before installing, consult installation instructions packed with product for current dimensional data and for alternate installation options.

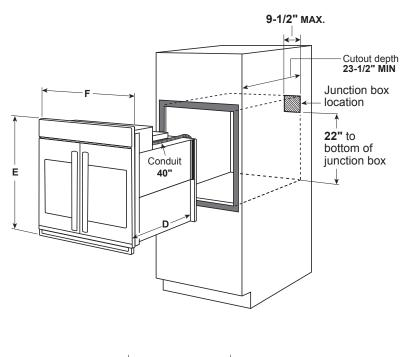
**Note:** This model is not approved for installation below a countertop or in combination with a separate cooktop. The minimum installation height from the floor is 16-1/4".

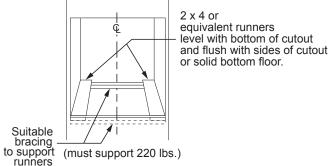
A minimum gap of 14" from either side of the wall oven to an adjacent 45 or 90 cabinet, drawer or was is required to avoid interference with the opening of the doors. The handles protrude 2-1/2" from the door face.

Countertops may need to be notched on either side of the wall oven to avoid interference with the opening of the doors.

# THIS MODEL IS NOT APPROVED FOR FLUSH-MOUNT INSTALLATION







| Cabinet  | 30"     |
|--|---------|
| A - Overlap of oven at top of cutout             | 1-1/4"  |
| B - Overlap of oven other side of edge of cutout | 3/4"    |
| C - Overlap of oven at bottom of cutout          | 1-1/4"  |
| Oven   |         |
| D - Install depth                                | 23-1/2" |
| E - Overall height with trim                     | 28-5/8" |
| F - Overall width                                | 29-3/4" |

DIMENSIONS AND INSTALLATION INSTRUCTIONS ARE SHOWN IN INCHES

# Café<sup>™</sup> Professional Series 30" Built-In Convection French-Door Single Wall Oven

CTS90FP4NW2 / CTS90FP3ND1 / CTS90FP2NS1



#### DIMENSIONS AND INSTALLATION (IN INCHES)

**Note:** This model is not approved for installation below a countertop or in combination with a separate cooktop. The minimum installation height from the floor is 16-1/4".

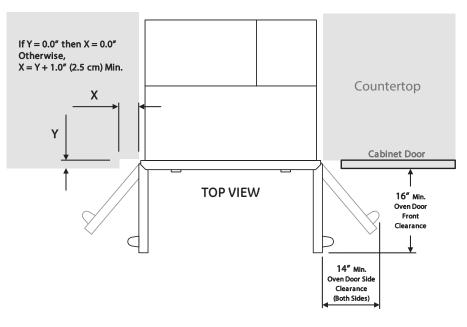
**Note:** A minimum gap of 14" from either side of the wall oven to an adjacent 45 or 90 cabinet, drawer or was is required to avoid interference with the opening of the doors. The handles protrude 2-1/2" from the door face.

**Note:** Countertops may need to be notched on either side of the wall oven to avoid interference with the opening of the doors.

**Installation information:** Before installing, consult installation instructions packed with products for current dimensional data and for alternate installation options.

THIS MODEL IS NOT APPROVED FOR FLUSH-MOUNT INSTALLATION

INSTALLATION TO ADJACENT COUNTERTOP AND CABINET DOORS



DIMENSIONS AND INSTALLATION INSTRUCTIONS ARE SHOWN IN INCHES

#### **ADDITIONAL ACCESSORIES**





CXWSFHKMNSS Brushed Stainless 2 handles (standard on Matte Black)



2 handles



CXWSFHKMNCU Brushed Copper 2 handles

# SIDE BY SIDE INSTALLATION

FRONT VIEW OF CUTOUTS

If both ovens are French Door models, then 30" min. If the second oven is a drop down door model, then 14" min.

